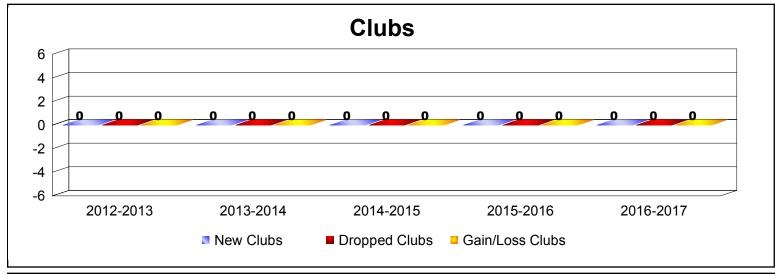
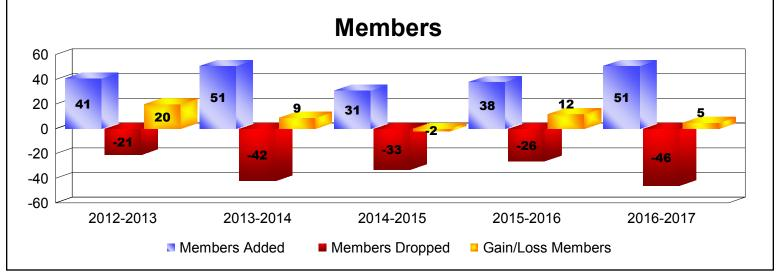
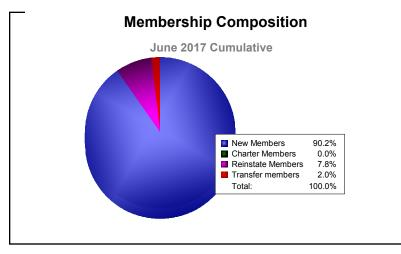
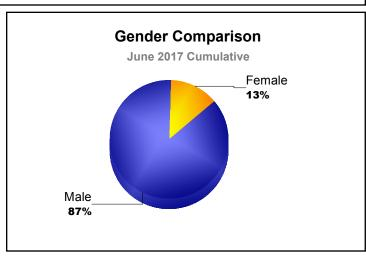
Year	New Clubs	Dropped Clubs	Gain/ Loss Clubs	New Members	Charter Members	Reinstate Members	Transfer Members	Total Member Added	Total Members Dropped	Gain/ Loss Members
2012-2013	0	0	0	40	0	1	0	41	-21	20
2013-2014	0	0	0	40	0	10	1	51	-42	9
2014-2015	0	0	0	26	0	1	4	31	-33	-2
2015-2016	0	0	0	38	0	0	0	38	-26	12
2016-2017	0	0	0	46	0	4	1	51	-46	5
Average	0	0	0	38	0	3	1	42	-34	9







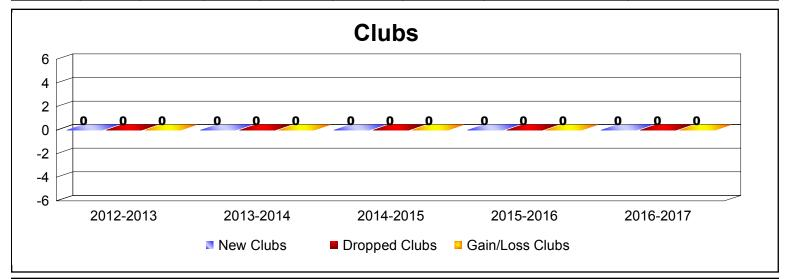


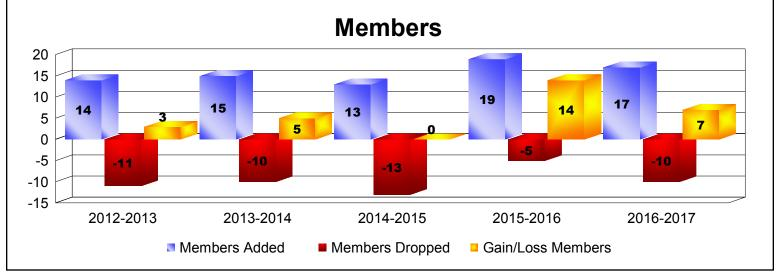
MBR0065 Page 1 of 3 7/21/2017 12:50:59PM

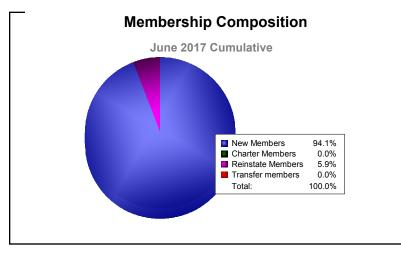
District N 1 MAINE

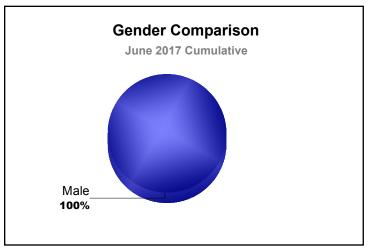
As of June 2017 Cumulative

Year	New Clubs	Dropped Clubs	Gain/ Loss Clubs	New Members	Charter Members	Reinstate Members	Transfer Members	Total Member Added	Total Members Dropped	Gain/ Loss Members
2012-2013	0	0	0	13	0	1	0	14	-11	3
2013-2014	0	0	0	13	0	1	1	15	-10	5
2014-2015	0	0	0	12	0	1	0	13	-13	0
2015-2016	0	0	0	19	0	0	0	19	-5	14
2016-2017	0	0	0	16	0	1	0	17	-10	7
Average	0	0	0	15	0	1	0	16	-10	6



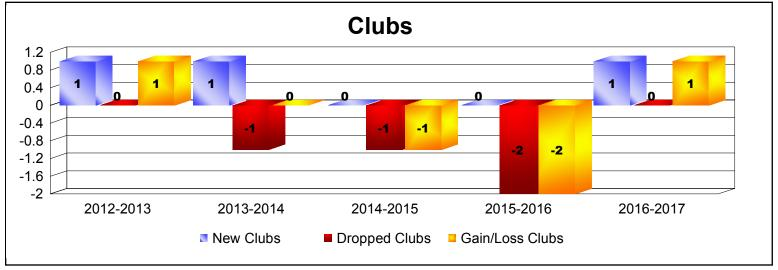


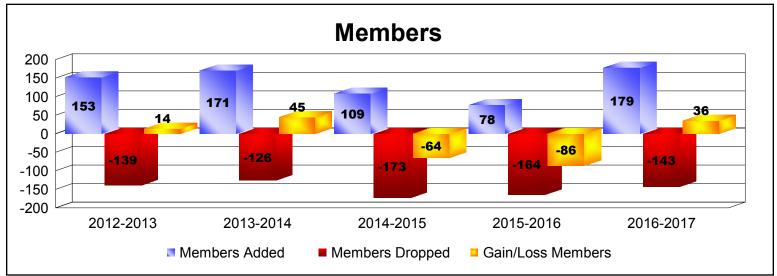


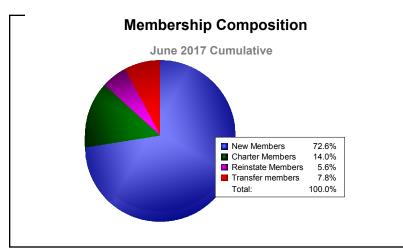


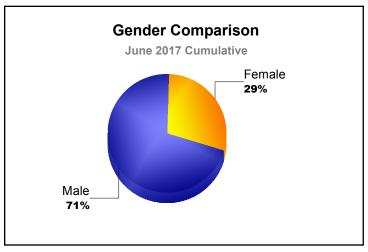
MBR0065 Page 2 of 3 7/21/2017 12:50:59PM

Year	New Clubs	Dropped Clubs	Gain/ Loss Clubs	New Members	Charter Members	Reinstate Members	Transfer Members	Total Member Added	Total Members Dropped	Gain/ Loss Members
2012-2013	1	0	1	113	23	11	6	153	-139	14
2013-2014	1	-1	0	129	33	1	8	171	-126	45
2014-2015	0	-1	-1	103	0	4	2	109	-173	-64
2015-2016	0	-2	-2	68	0	7	3	78	-164	-86
2016-2017	1	0	1	130	25	10	14	179	-143	36
Average	1	-1	0	109	16	7	7	138	-149	-11









MBR0065 Page 3 of 3 7/21/2017 12:50:59PM